

Instruction and User Guide

PLEASE READ OUR USER GUIDE CAREFULLY BEFORE USE

## HOW TO WALL MOUNT A HEADBOARD

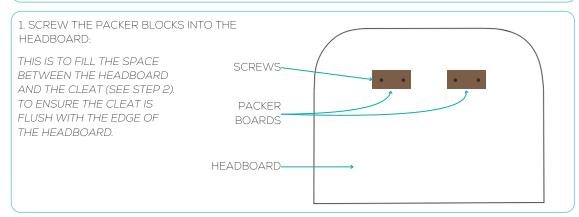
Mazon Headboards can be wall mounted using the French Cleat system.

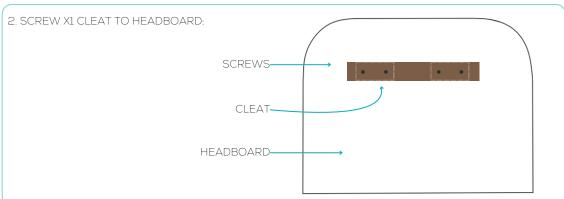
Hardware Required:

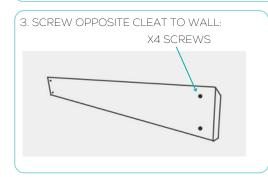
Quantities for the hardware listed below will vary, depending on the design and size of the headboard. All Boards:  $12 \times 1$  ½" Screws

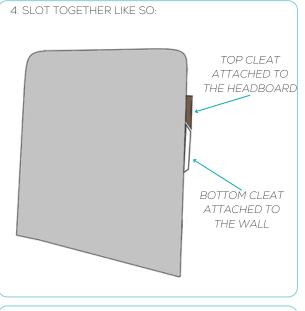
Medium depth border boards: 2 x packer block + 8 x 1 ¾" Screws

Deep border boards: 4 x packer blocks + 8 x 2 1/2"screws









Your headboard should now be securely attached to the wall.

MOZON